

Fieldbus Extender for DeviceNet



- Fibre optic or coaxial cabling
- Star, bus or distributed-star topology
- Variable data rates up to 500 kbps
- Low-voltage AC- or DC-powered
- Panel-mount or DIN-rail mount
- CE Mark
- RoHS compliant

- Extends the length of DeviceNet networks up to 6 km
- Fully DeviceNet compliant

PRODUCT OVERVIEW

The EXTEND-A-BUS Series can extend DeviceNet up to six kilometers — linking individual DeviceNet subnets together into a single larger network.

Each EXTEND-A-BUS unit creates a DeviceNet subnet and at least two units are needed to link subnets together. The data rate on each subnet can differ from those of other subnets. DeviceNet identifiers or MAC IDs cannot be duplicated on any of the subnets. Each EXTEND-A-BUS pair is best viewed as an extension cord. A unit does not consume a permanent MAC ID, therefore it is transparent to the network.

The backbone side of the EXTEND-A-BUS must adhere to standard ARCNET® cabling rules.

Companion AI ARCNET active hubs are available for extending the backbone cabling. Hubs are cascaded to achieve the maximum distance: up to 6 km when using coaxial cabling and ten active hubs or up to 4.8 km when using a fibre optic backbone and two active hubs.





Network Diagrams

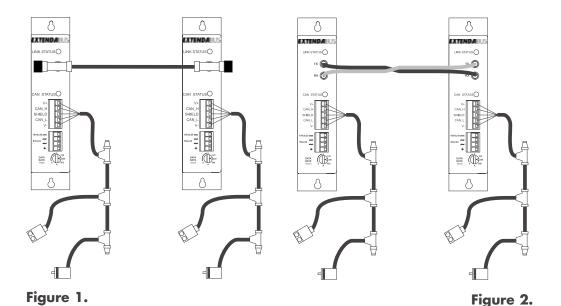


Figure 1.

Appropriate terminators are required at the ends of both the coaxial cable backbone and CAN subnets.

Figure 2.

A 62.5/125 µm duplex fibre optic cable is used on the -FOG model up to a maximum of 1830 meters.



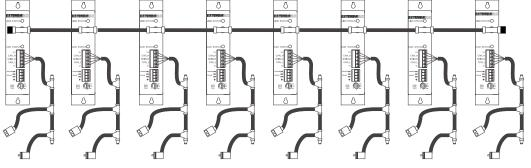


Figure 3.

A maximum of eight bridges can occupy one coaxial backbone segment before an active hub is required. Use BNC "Tees" and terminators when making connections. One of each is included in the -CXB model.

Figure 3.

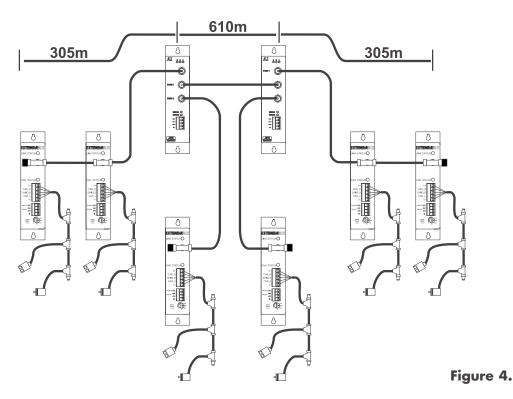
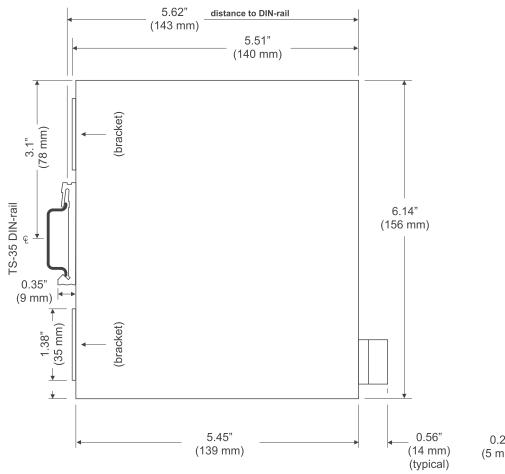


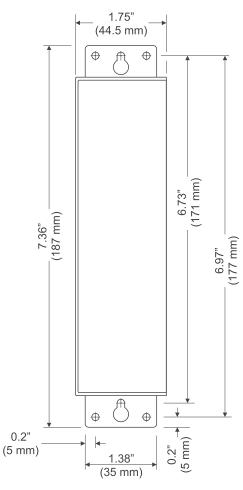
Figure 3.

By using two Al3-CXS hubs, a distributed start topology is achieved. Note that the hub-to-hub distance can be a maximum of 610 m when using coaxial cable and that no terminators are used at the Al3 ports.



Mechanical

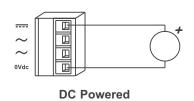


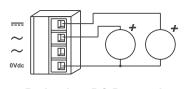


Side View showing DIN-rail Clip (Mounting Brackets Retracted)

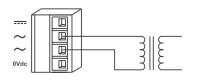
Front View with Mounting Brackets Extended

Power Diagrams

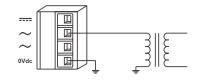


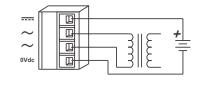


Redundant DC Powered



AC Powered





AC Powered with Grounded Secondary

AC Powered with Battery Backup

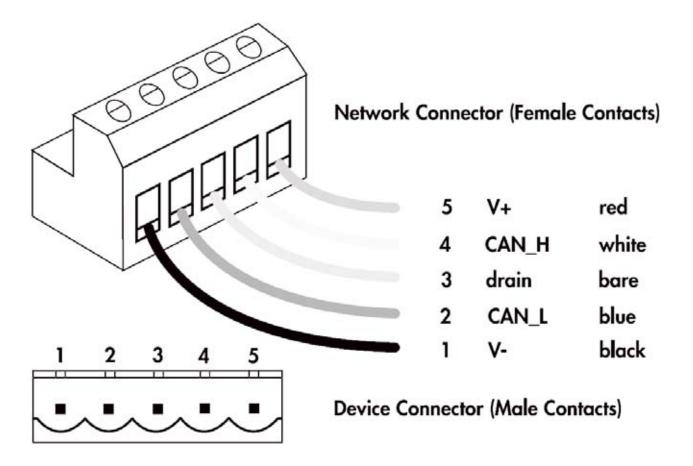
TD960801-0DB



Specifications

Electrical	DC	AC	
Input voltage	10-36 Volts	8-24 Volts	
Input power	4 W	4 VA	
Input frequency	N/A	47–63 Hz	
Environmental			
Operating temperature	0°C to +60°C		
Storage temperature	−40°C to +85°C		
Functionality			
Data latency	1 ms typical per bridge pair		
Regulatory Compliance	CE Mark; CFR 47, Part 15 Class A		

DeviceNet Port Connection





Port Specifications

	DeviceNet Port	Backbone Port
Compliance	DeviceNet	ARCNET
	Volume 1, Release 2.0	ANSI/ATA 878.1
Data rate	125 kbps, 250 kbps, 500 kbps selectable	2.5 Mbps
LEDs	CAN status	Link status
	Module status/network status	Reconfiguration status/activity status
Transceivers	Optically-isolated 82C251	-CXB model: transformer-coupled
	,	-FOG model: 850 nm duplex fibre optic
Cable	DeviceNet Thick	-CXB model: RG-62/u coaxial
		-FOG model: 62.5/125 μm duplex fibre option
Connectors	5 position	-CXB model: BNC
	Open-pluggable	-FOG model: ST™
Maximum segment	125 kbps: 500 m (1640 ft)	-CXB model: 305 m (1000 ft)
or subnet distance	250 kbps: 250 m (820 ft)	-FOG model: 1830 m (6000 ft)
	500 kbps: 100 m (328 ft)	(optical power budget: 10.4 dB)
Maximum number of	64	-CXB model: 8
nodes per segment		-FOG model: N/A
Terminating resistor	121 ohms	-CXB model: 93 ohms
		-FOG model: N/A



Ordering Information

Bus Extenders Model Description	
Model	Description
EB/DNET-CXB	EXTEND-A-BUS for DeviceNet with coaxial bus backbone
EB/DNET-FOG	EXTEND-A-BUS for DeviceNet with fibre optic backbone

Accessories

Model	Description
Al-XFMR	Wall-mount plug-in transformer, 120 VAC (nom) input/24 VAC (nom) output
AI-XFMR-E	Wall-mount plug-in transformer, 230 VAC (nom) input/24 VAC (nom) output
Al-DIN	DIN-rail mounting kit
BNC-T	BNC "T" connector
BNC-TER	93 ohm BNC terminator

Contemporary Controls, ARC Control, ARC DETECT, EXTEND-A-BUS and CTRLink are registered trademarks or trademarks of Contemporary Control Systems, Inc. Specifications are subject to change without notice. Other product names may be trademarks or registered trademarks of their respective companies.



Contemporary Control Systems, Inc. 2431 Curtiss Street Downers Grove, Illinois 60515 USA

Telephone (630) 963-7070 Fax (630) 963-0109