Data Sheet – Active EIA-485 Terminator




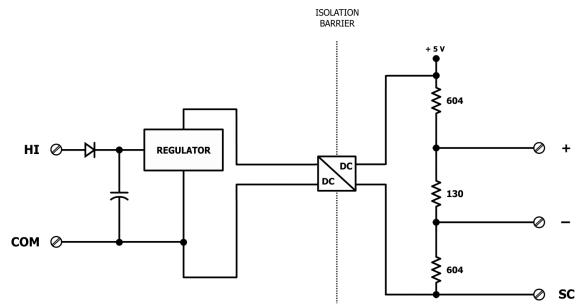
Active EIA-485 Terminator

The 485-TER is a standalone active terminator that is used on popular EIA-485 networks such as Modbus RTU and BACnet MS/TP that provide sufficient termination and biasing to the network to ensure reliable operation. Fail-safe bias ensures that an un-driven line assumes a defined state. When a head-end device does not have internal bias and termination two 485-TER devices should be installed – one at each end of the network. This will provide stability and error free communication.

The 485-TER is a compact device that can be applied in the field quickly and easily. It comes with an isolated cover allowing it to be installed almost anywhere. The 485-TER can be installed to stabilize the physical layer of an EIA-485 network by providing the proper voltage bias (greater than 200mV) and termination (120 Ohms) to the network. The 485-TER requires 24VAC +/-10% 1VA

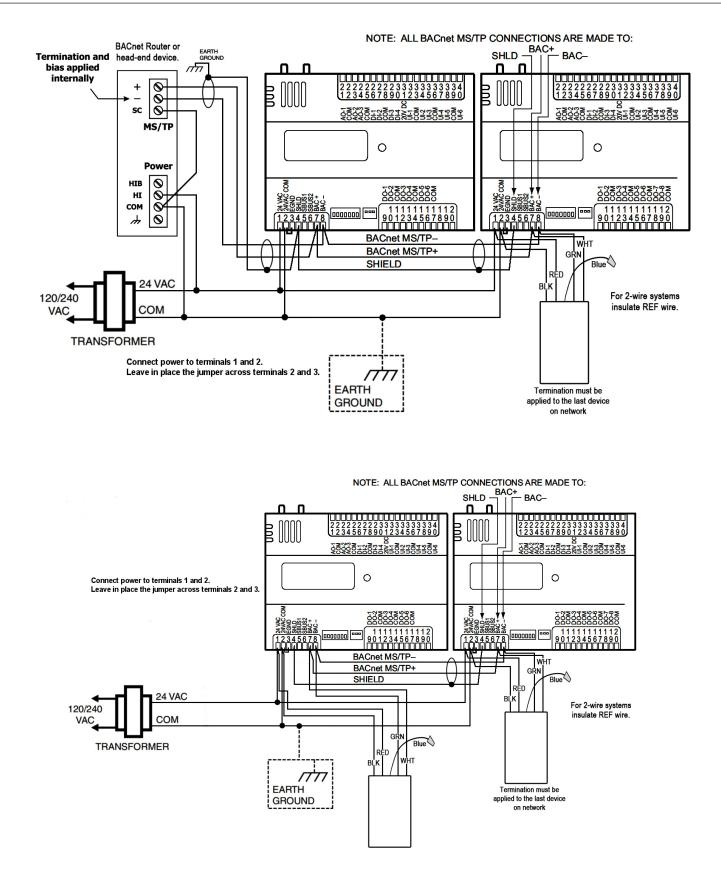
or 20-30VDC 0.5W power. Power can be shared with the same power source used by the controller. The 485-TER continues to provide a termination resistance of 120 Ohms to the network even when power is not provided. The 485-TER can be used with either 2-wire non-isolated EIA-485 networks or 3-wire isolated EIA-485 networks.



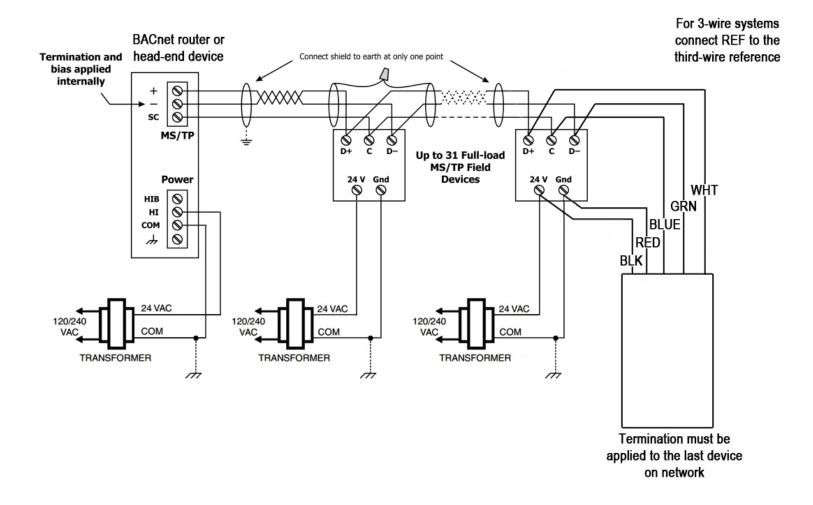


A simplified schematic of the isolated EIA-485 bias and termination circuit is shown.

Wiring Diagrams



Data Sheet – Active EIA-485 Terminator



Wire Color Chart

Pin	Function	Color
D+	Signal High	White
D-	Signal Low	Green
REF	Reference	Blue
НОТ	24 VAC/VDC	Red
СОМ	Common	Black

Specifications

Power Requirements	24 VAC (±10%) drawing no more than 1.0 VA or 20-30 VDC drawing no more than 0.5 Watt	
Power Terminations	Two-wire 22 AWG 8" long whip (Red 24 V Hot, and Black 24 V Com) with tinned leads	
Data Terminations	Three-Wire 22 AWG 8" long whip (White D+, Green D-, blue Ref reference) with tinned leads	
Isolation	500 VDC between power and data/reference	
Circuit Protection	10 second protection from 24 VAC applied across the two data signals or one data signal and earth	
Input Impedance	120 Ω (±10%)	
Bias Voltage	D+ to Ref: 2.7 VDC typical D- to Ref: 2.3 VDC typical	
Ambient Operating Temperature	0 to 60°C	
Dimensions	2-1/2"H x 1-1/4"W x 1/2"D typical	
Compliance	CE Mark	

Ordering Information

Model RoHS Description BAS-485-TER Active EIA-485 terminator (package 5 pieces)

United States

Contemporary Control Systems, Inc.

Tel: +1 630 963 7070 Fax:+1 630 963 0109

info@ccontrols.com

China

Contemporary Controls (Suzhou) Co. Ltd Tel: +86 512 68095866

info@ccontrols.com.cn

Fax: +86 512 68093760

United Kingdom Contemporary Controls Ltd

Tel: +44 (0)24 7641 3786 Fax:+44 (0)24 7641 3923

ccl.info@ccontrols.com

Germany

Contemporary Controls GmbH

Tel: +49 341 520359 0 Fax: +49 341 520359 16

ccg.info@ccontrols.com

www.ccontrols.com